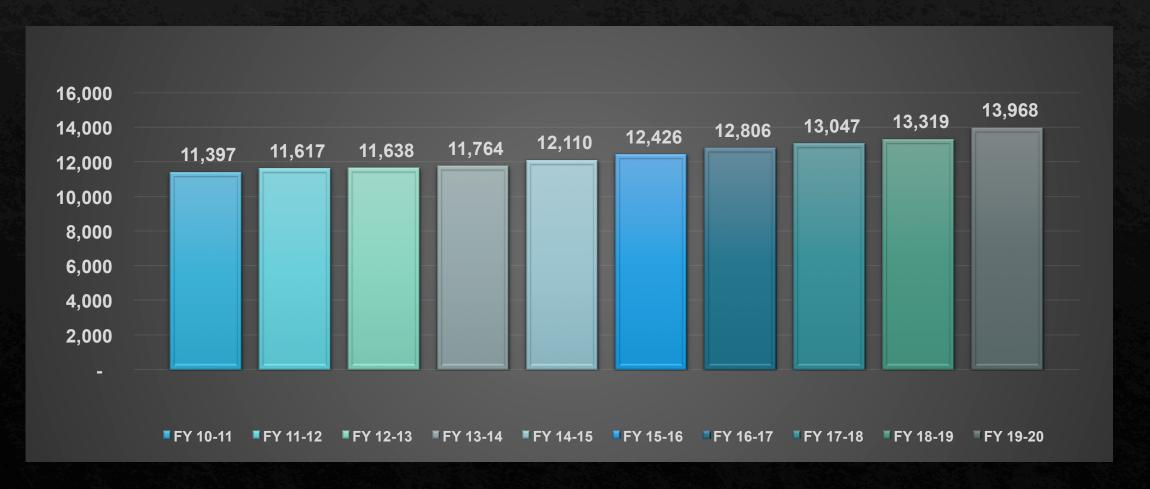
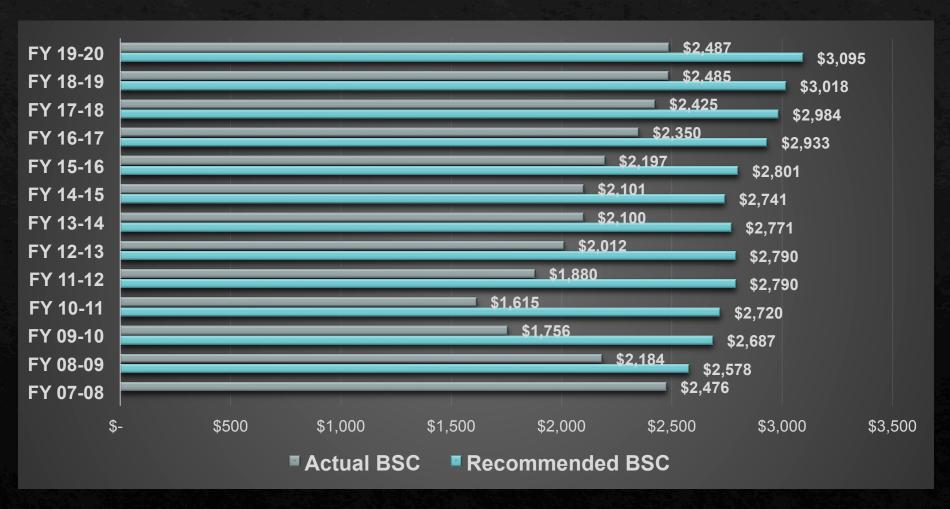


Lancaster County School District Average Daily Membership



EFA Base Student Cost

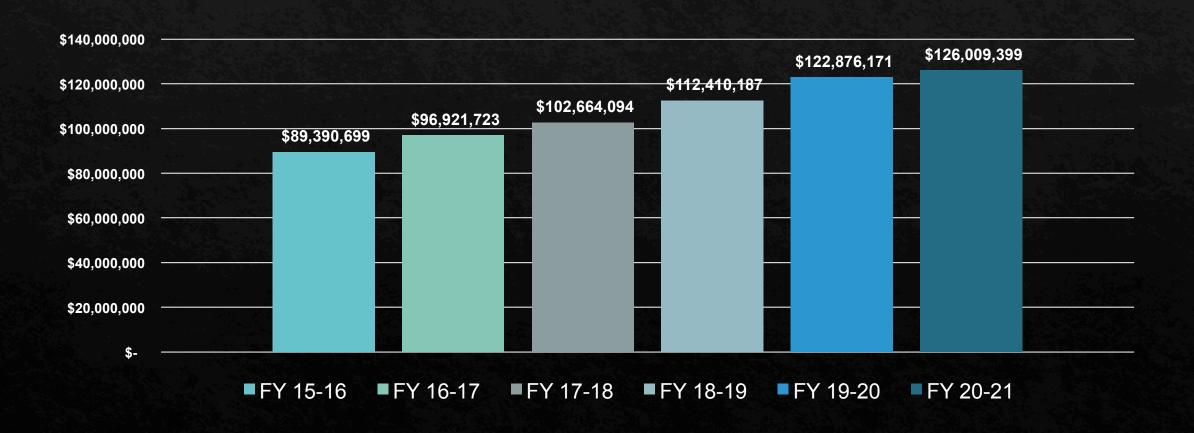


Base Student Cost Fully Funded in 2008

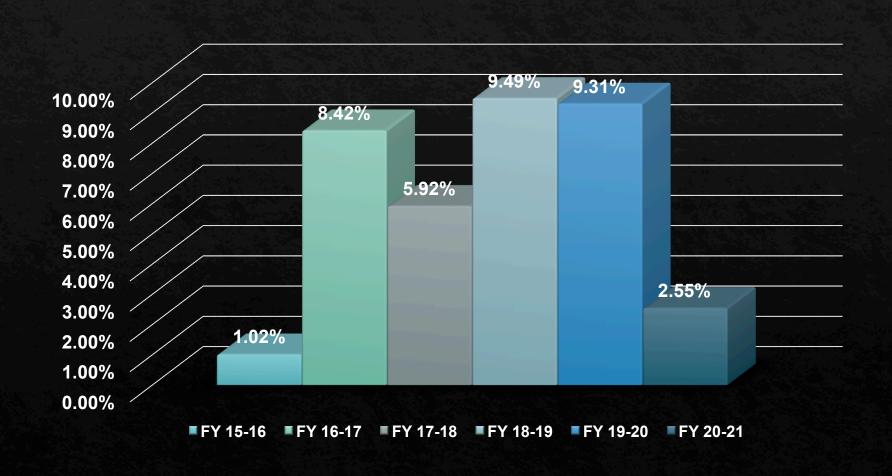
LCSD Fund Balance

Year	Fund Balance	GF Expenditures	% of GF Expenditures
FY 08-09	\$ 11,814,634	\$ 75,515,254	16%
FY 09-10	\$ 11,291,646	\$ 69,376,125	16%
FY 10-11	\$ 12,399,688	\$ 65,792,667	19%
FY 11-12	\$ 15,558,792	\$ 69,996,441	22%
FY 12-13	\$ 17,746,892	\$ 74,708,623	24%
FY 13-14	\$ 18,653,099	\$ 78,555,316	24%
FY 14-15	\$ 20,762,415	\$ 82,700,607	25%
FY 15-16	\$ 22,399,399	\$ 88,491,230	25%
FY 16-17	\$ 25,256,736	\$ 94,506,282	27%
FY 17-18	\$ 27,625,945	\$ 99,891,447	28%
FY 18-19	\$ 25,296,333	\$ 110,860,541	23%

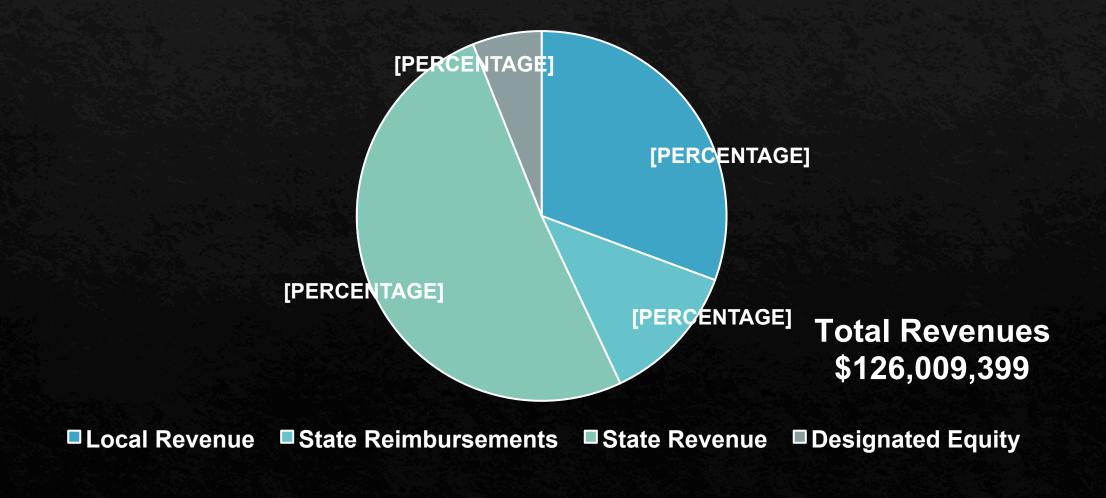
LCSD Budget



LCSD Percentage Budget Increase



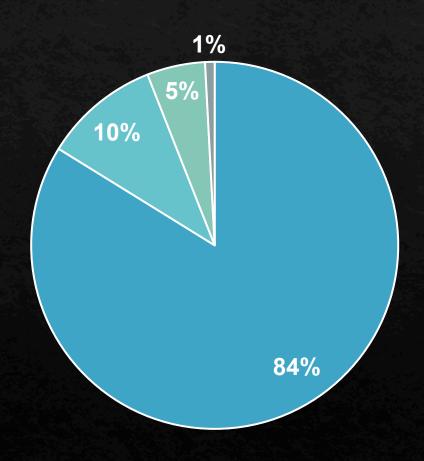
FY 2020-2021 LCSD Revenue by Source



LCSD FY 2020-2021 Expenditures

Salaries and Employee Benefits	\$106,171,296
Operations	\$12,388,820
School Allocations	\$6,338,783
Other Expenditures	\$1,110,500
Total Expenditures	

FY 2020 – 2021 Expenditures by Category



■ Salaries and Benefits ■ Operations ■ School Allocations ■ Other

LCSD Millage

Per SC Revenue and Fiscal Affairs Office

- LCSD can increase millage by 4.94%, based on 3.13% growth and 1.81% CPI factor
- Current millage is 159.5 mills
- A 7.87 mill increase is allowed
- We are requesting a 4 mill increase to cover necessary funding shortfalls and are presenting a balanced operating budget
- Debt service millage will remain at 65 mills no increase

Questions